

Layer nutrition in a nutshell

What are the targets of a layer

1. Produce one egg

2. Produce size with the resources she has



Behaviour of the birds

The broiler is a 'hungry' bird

 Hen eats as she needs and what she produces



How many eggs produce a hen?

1.500 small ones
2.400 medium ones
3.300 big ones
3

4.All the above



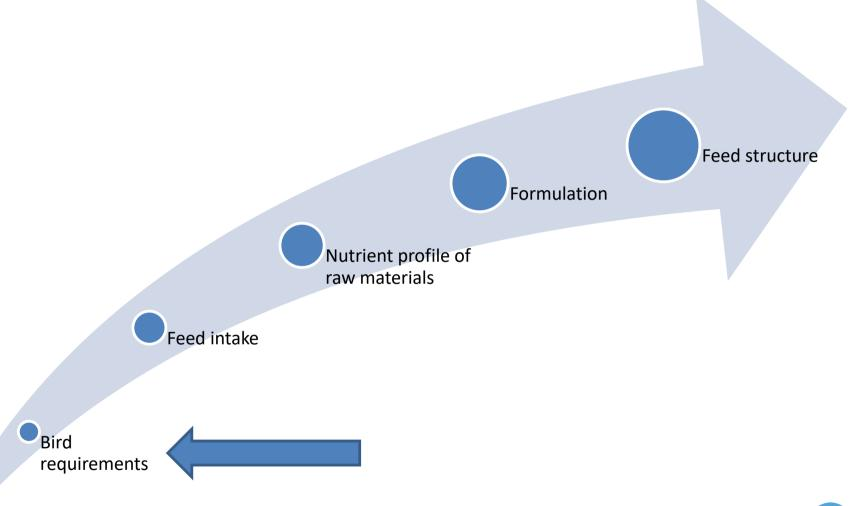
Layers don't lay number of eggs

Kg eggs = Number of eggs x Egg size

- Lighting program
- Nutrition



5 steps in feeding





What do the hens need for egg production?

1.Nutrients
2.Corn and soya
3.Energy
4



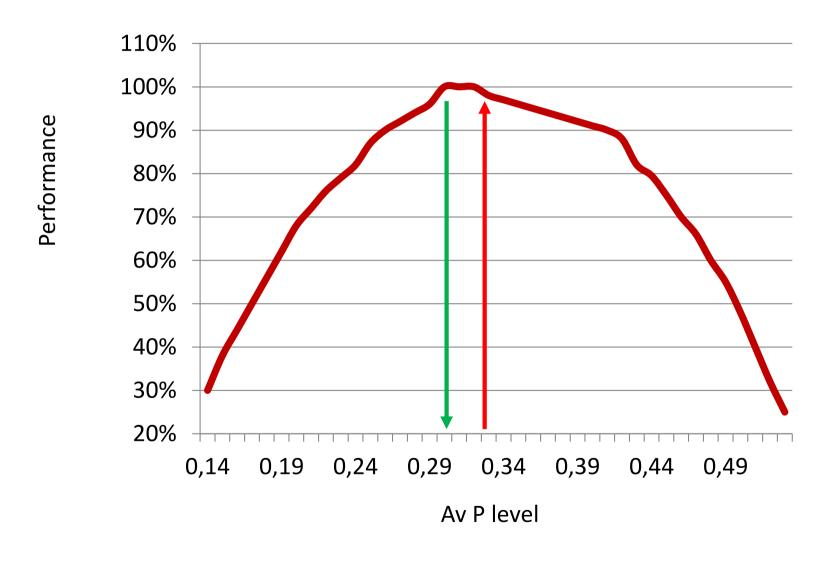
Bird requirements

- Energy
- Amino acids

- Ca / P and Vit D balance
- Vitamins
- Trace minerals



Performance vs nutrients





Needs

Maintenance

Growth

Production



When the carcass of the pullet is developed?

1.At week 3

1

2.At week 6

2

3. At week 10

3

4.At week 16

4

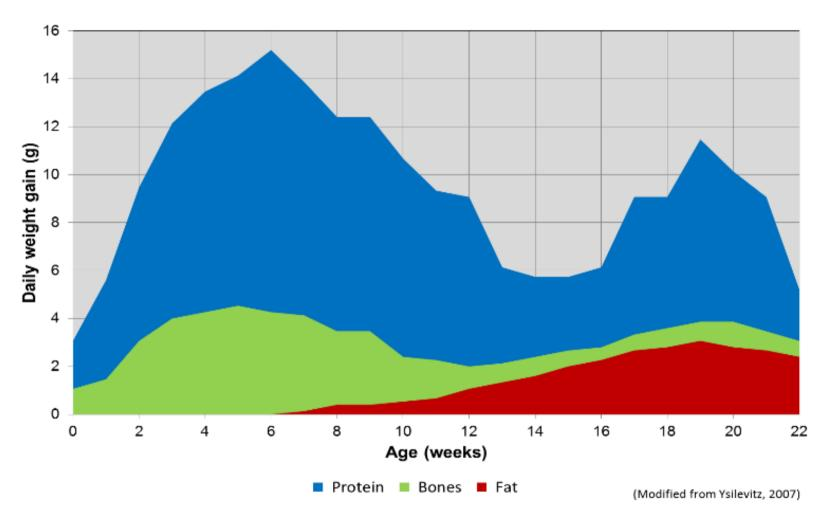


When does the raring of the pullets end?



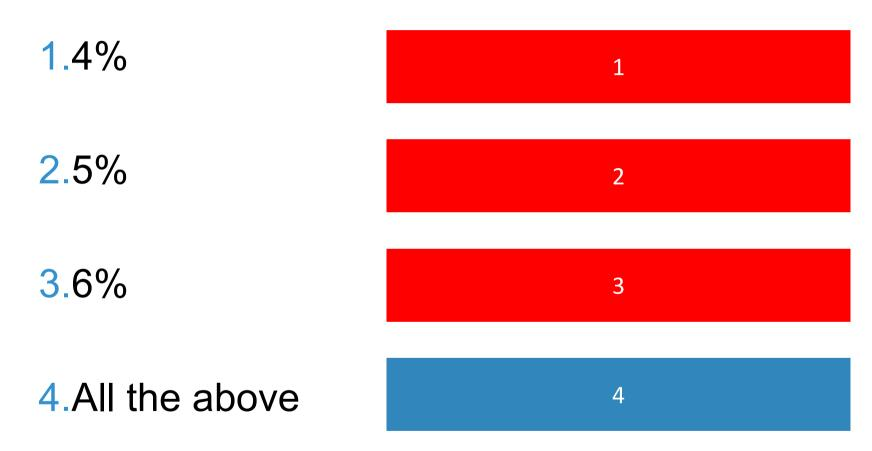


Pullets needs



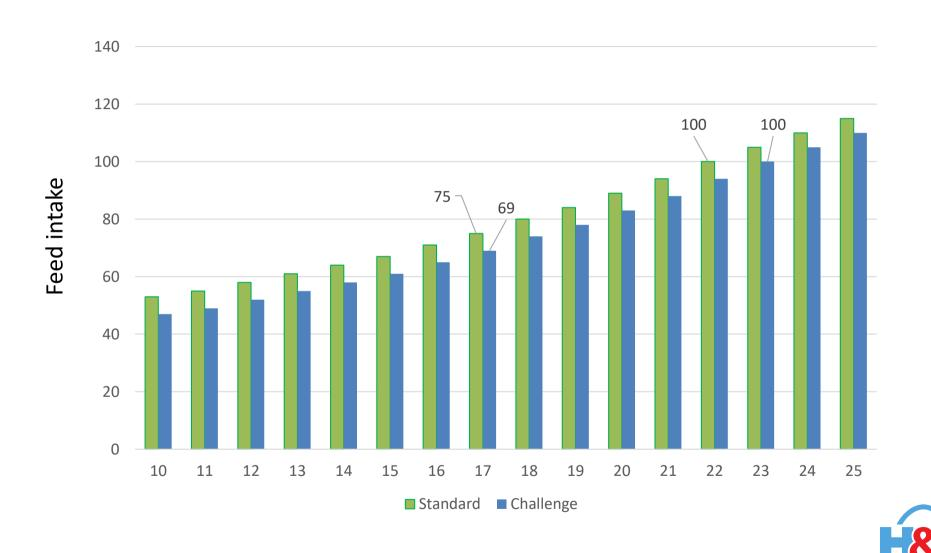


How much fiber should I put in the pullet diet?





Target: reduce feed intake gap



INTERNATIONAL

Increase feed intake capacity

g / Kg BW	Control	Fiber
Crop	4.5	6.8**
Proventriculus	2.63	3.03*

Particle size of feed and management work



How much pre lay I have to use?

1. Until 3% of production

1

2. Until 5% of production

2

3. Until 6% of production

3

4. None of the above

4



On set feed - Concept

Nutrient		
ME	Kcal / kg	2700
Dig Lys	%	0.8
Dig Met	%	0.4
Dig M+C	%	0.72
Dig Thr	%	0.56
Dig Trp	%	0.176
Ca	%	3.8
Av P	%	0.44
CF	%	4
Salt	%	0.28

Use: after the birds are housed to 70% of lay or the feed intake is over 90 grams / day



What is the most costly nutrient of the diet?

1.Protein 1
2.Phosphorus 2
3.Energy 3
4.Amino acids 4



The energy for maintenance

1.Is same as production needs

1

2.Is less than production needs

2

3.Is more than production needs

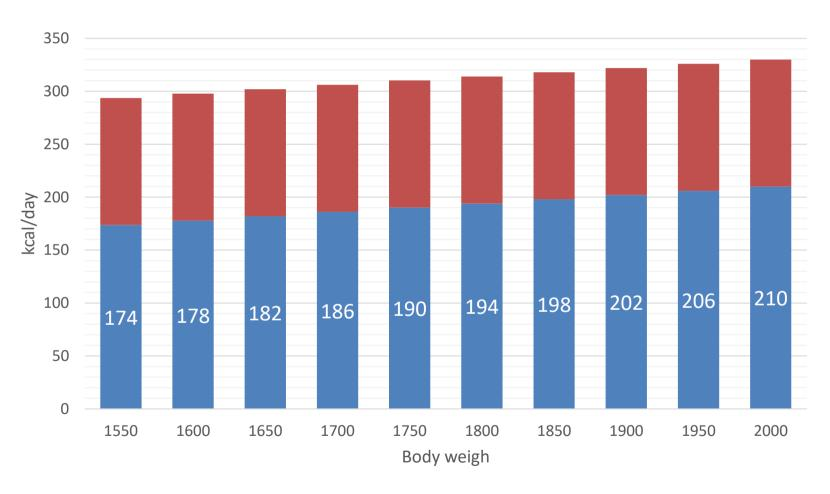
3

4. None of the above

4



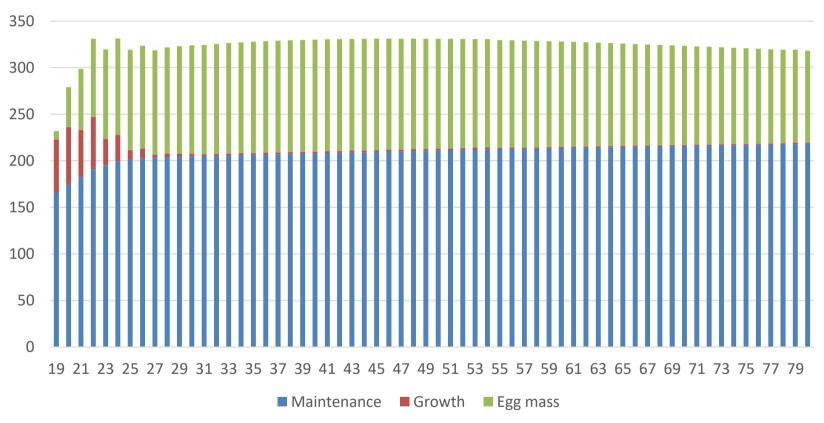
Energy recommendation based on BW





Energy needs





Maintenance 64% Growth 2% Egg mass 34%



Energy intake it is temperature dependent

1. True

1

2. False

2

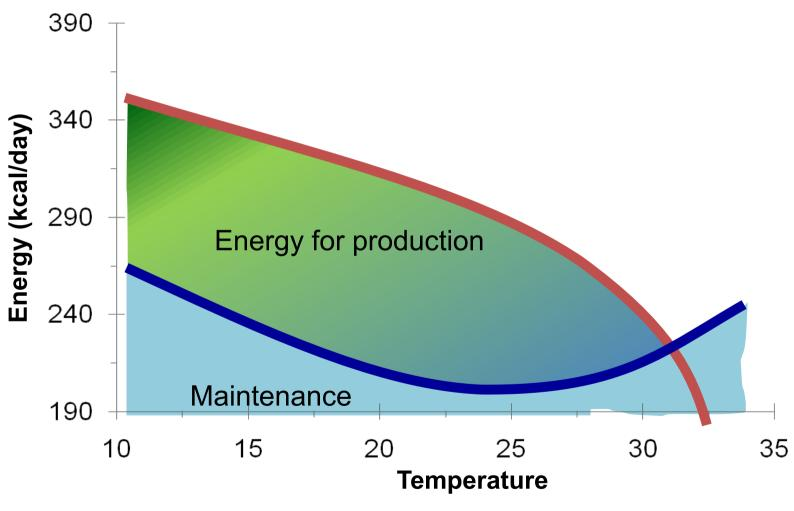


Layers maintenance need don't change, no matter the temperature

1.True 1
2.False



Effect of the temperature



The amino acids for production

1. Is same as maintenance needs

1

2. Is less than maintenance needs

2

3. Is more than maintenance needs

3

4. None of the above

4



I reduce egg size:

1.Reducing lysine

1

2. Reducing methionine

2

3. Reducing the isoleucine

3

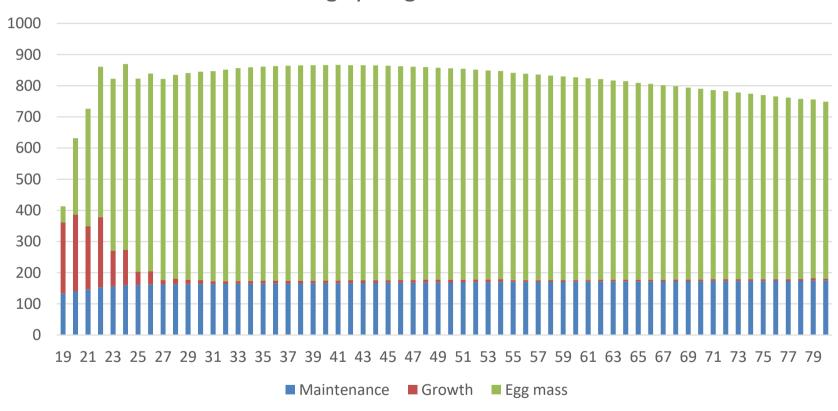
4.All the above

4



Amino acid needs





Maintenance 20% Growth 1% **Egg mass 79%**



Make formulation based on egg mass

Egg mass	60-58
----------	-------

MEn	301 kcal / hen / day				
СР	17.5 gr / hen /day				
	mg / hen / day 100 105 110				
Dig Lysine	810	0.810	0.771	0.736	
Dig Methionine	405	0.405	0.386	0.368	
Dig Met + Cys	729	0.729	0.694	0.663	
Dig Threonine	567	0.567	0.540	0.515	
Dig Tryptophane	178	0.178	0.170	0.162	
Dig Isoleucine	648	0.648	0.617	0.589	
Dig Valine	709	0.709	0.675	0.644	
Dig Argenine	844	0.844	0.804	0.767	

Egg mass 5	7-55	5
------------	------	---

MEn	295 kcal / hen / day			
СР	17.2 gr / hen /day			
	mg / hen / day	100	105	110
Dig Lysine	780	0.780	0.743	0.709
Dig Methionine	390	0.390	0.371	0.355
Dig Met + Cys	702	0.702	0.669	0.638
Dig Threonine	546	0.546	0.520	0.496
Dig Tryptophane	172	0.172	0.163	0.156
Dig Isoleucine	624	0.624	0.594	0.567
Dig Valine	683	0.683	0.650	0.620
Dig Argenine	813	0.813	0.774	0.739



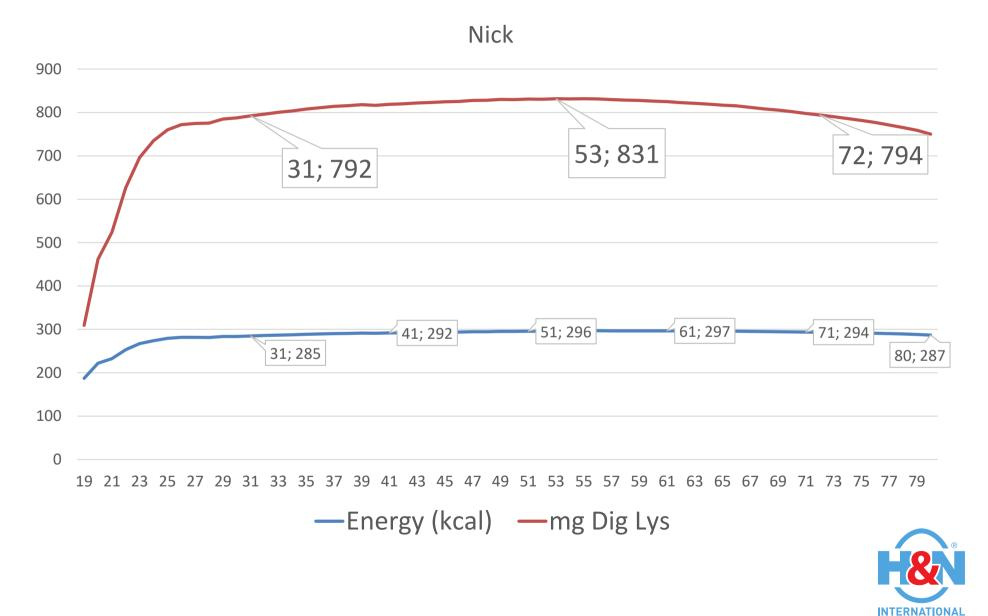
Egg size controlled by ALL the amino acids

Pullet same size at 17 weeks, same energy feed and production from 22 to 50 weeks

Protein (%)	Fat (%)	Lay (%)	Egg size (gr)	Egg mass
18.5	1.8	91.6	65.2	59.7
17.5	1.8	92.4	64.9	60
16.5	1.8	92.3	64.3	59.3



Need / day



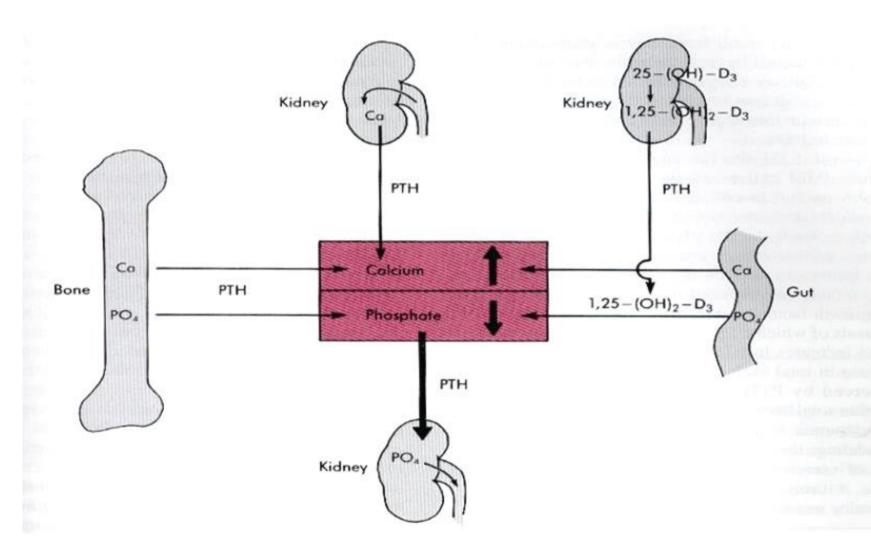
Change of feed vs bird needs

Needs	Age	mg / bird / day	D Lys in feed (%)	Feed intake (gr/bird)
31 D Ive		792	0.75	106
D Lys	53	831	0.72	115

- What does it happen if feed intake doesn't increase?
- 1. Drop of body weight
- 2. Lost of feathers
- 3. Increase of unspecific mortality
- 4. Lost of production

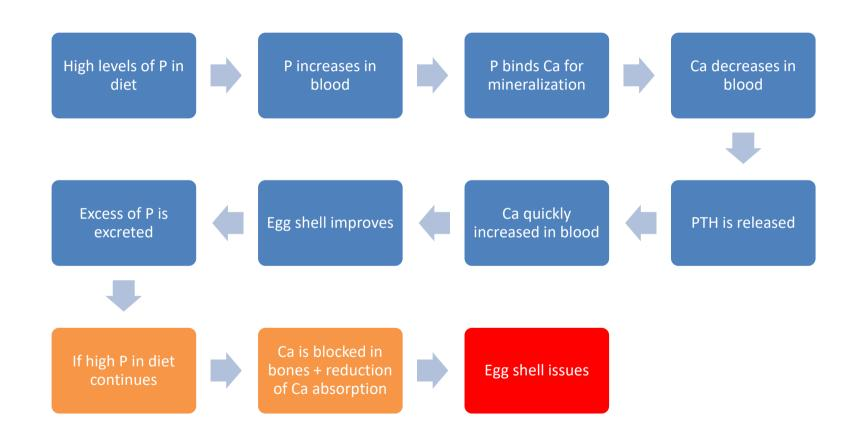


Ca – P – Vitamin D



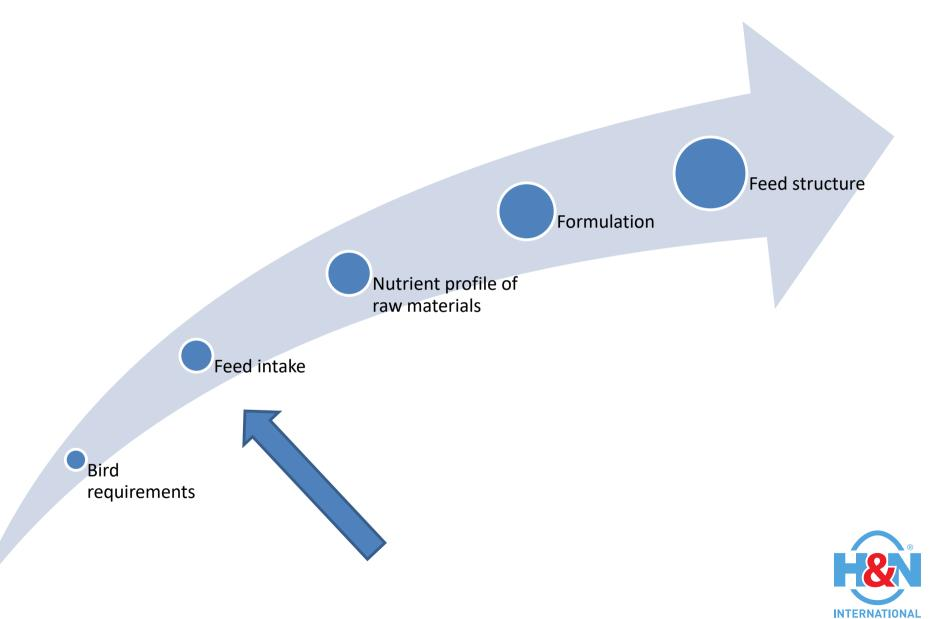


Ca – P – Vitamin D balance





5 steps in feeding



How much a Brown Nick eats

1. 110 gr / 24 lb

1

2. 115 gr / 25 lb

2

3. 120 gr / 26 lb

3

4. All the above

4



How much Nick chick eats

1.105 gr / 23 lb

1

2.110 gr / 24 lb

2

3.115 gr / 25 lb

3

4.All the above



What is the feed intake driver?

1.Protein

1

2.Energy

2

3. Phosphorus

3

4.All the above

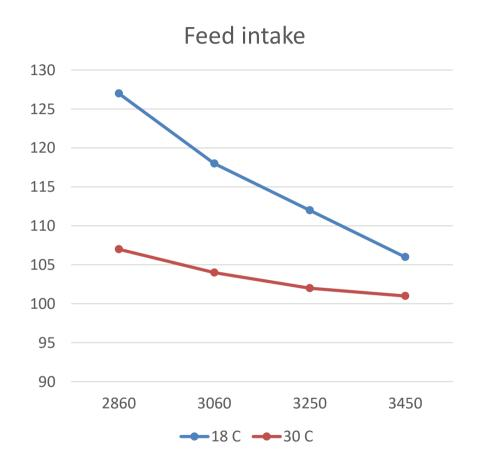


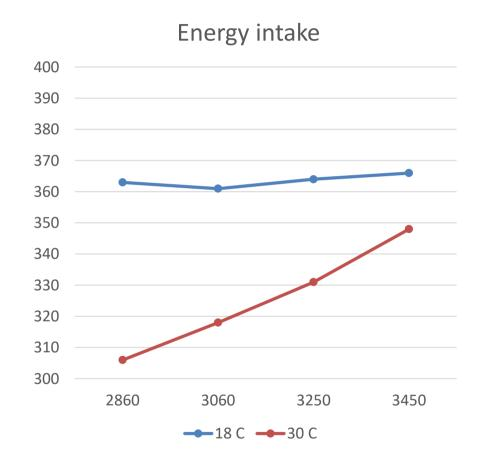
Feed intake

- People dependent:
 - Company-Marketing
 - Farmer targets
- Production dependent:
 - Feed intake capacity
 - Housing:
 - Open vs Close; Winter vs Summer; Cage vs Cage free
 - Health
- Deficiencies in nutrients



Feed intake behaviour







Feed intake

	Nec / ave / dia	105	110	115
EM	314	2990	2855	2730
D Lys	830	0.790	0.755	0.722
D Met	415	0.395	0.377	0.361
D M+C	747	0.711	0.679	0.650
D Thr	581	0.553	0.528	0.505
D Trp	183	0.174	0.166	0.159
Ca	4.1 gr	3.90	3.73	3.56
Av P	420 mg	0.40	0.38	0.36



Feed intake – make your math

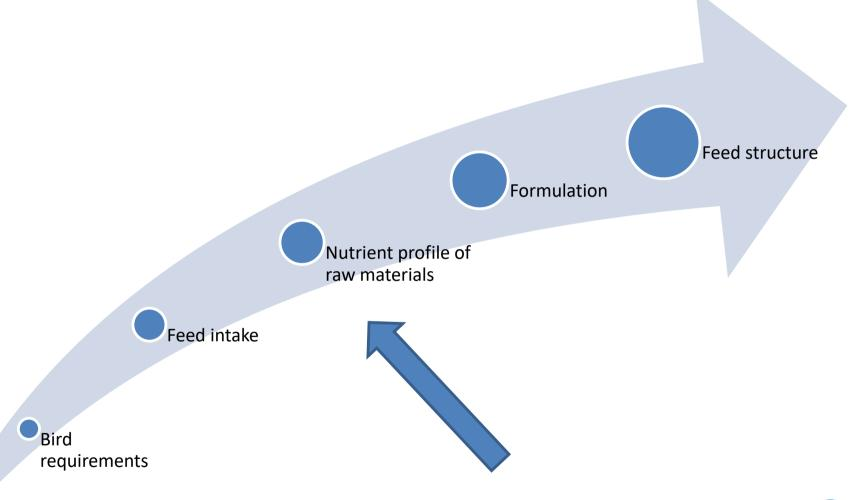
Lower feed intake Higher feed acids intake

- FCR is low
- Need antibiotics for keeping gut health
- Diet with only 2-3 raw materials
- Lower transport cost of ingredients and feed
- FCR is high
- It has fiber to improve digestibility of amino
- Better feather quality: energy intake lower
- Multiple raw material diets

At the end: What is the cost of production per bird and flock?



5 steps in feeding





What is the energy of corn?

1. 3100 kcal

1

2. 3200 kcal

2

3. 3300 kcal

3

4. All the above



What is the most energetic raw material?

1. Corn

1

2

2. Wheat

3. Soya oil

3

4. Palm oil



How to calculate energy

- Animal research
 - INRA, NRC, FEDNA...
 - Additive suppliers
- Formula
 - ME = $3.98 \times gr$ starch + $3.10 \times gr$ sugar
 - + 3.7 x gr CP + 8.19 x gr fat



Where is the energy in the raw materials

	Energy kcal/kg	Starch	Sugars	Protein	Fat
Corn	3300	62%	1.7%	7.9%	3.5%
Wheat	3150	60.4%	1.5%	11.2%	1.4%
MBM	2650	0%	0%	52.3%	14.1%
Fish meal	3410	0%	0%	70%	9.5%
Soya meal 47%	2360	0.5%	7%	49%	1.9%
Rape seed meal	2030	0%	7%	31.2%	7.3%
Palm oil	8150	0%	0%	0%	99%
Soya oil	9000	0%	0%	0%	99%

Energy methods

By the book	ME Value	% in diet	Energy contribution	Total (kcal/kg)
Corn	3300	55	1815	2207
Soya	2360	20	472	2287

6.4% more

By the formula	ME Value	% in diet	Energy contribution	Total (kcal/kg)
Corn	3104	55	1707	2140
Soya	2210	20	442	2149



Crude protein is limiting

1. Egg size

1

2. Egg number

2

3. Egg shell

3

4. All the above



The best soya is from

1.USA 1

2.Brazil 2

3.Argentina 3

4.All the above 4



Crude protein

- The crude protein (CP) content is calculated from the nitrogen content of the feed or raw materials
- It is assumed that the nitrogen is derived from protein containing 16 per cent nitrogen, and by multiplying the nitrogen figure by 6.25 (i.e. 100/16) an approximate protein value is obtained
- This is not 'true protein' since the method determines nitrogen from sources other than protein, such as free amino acids, amines and nucleic acids




Amino acids

- They will be limiting the production
 - Egg production and size
 - Growth
 - Feathering



- 1st Methionine; 2nd Lys; 3rd M+C
- Keep a balance





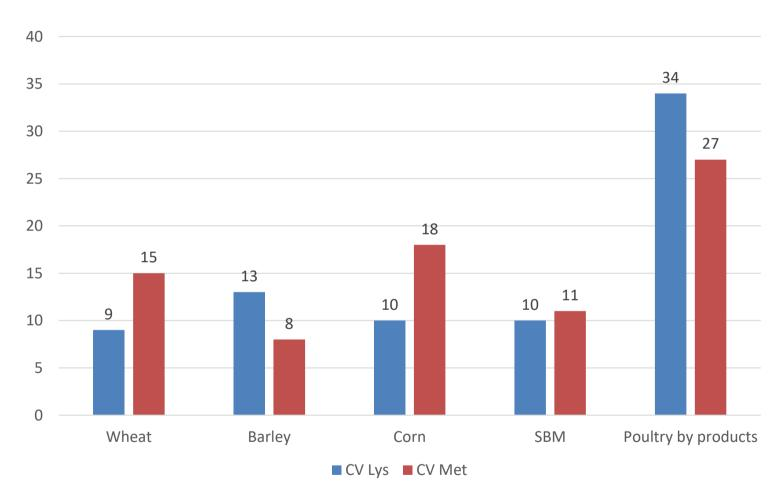
Same SBM?

	n	Lys	TSAA	Thr	Trp
ARG	141	6.10 ^b	2.87°	3.93a	1.37a
BRA	144	6.05 ^c	2.81 ^b	3.88 ^b	1.34 ^c
USA	170	6.16 ^a	2.87 ^a	3.91 ^a	1.36 ^b
SEM		0.005	0.005	0.002	0.001
P		***	***	***	***

PSA, 2014



Variability of the raw materials

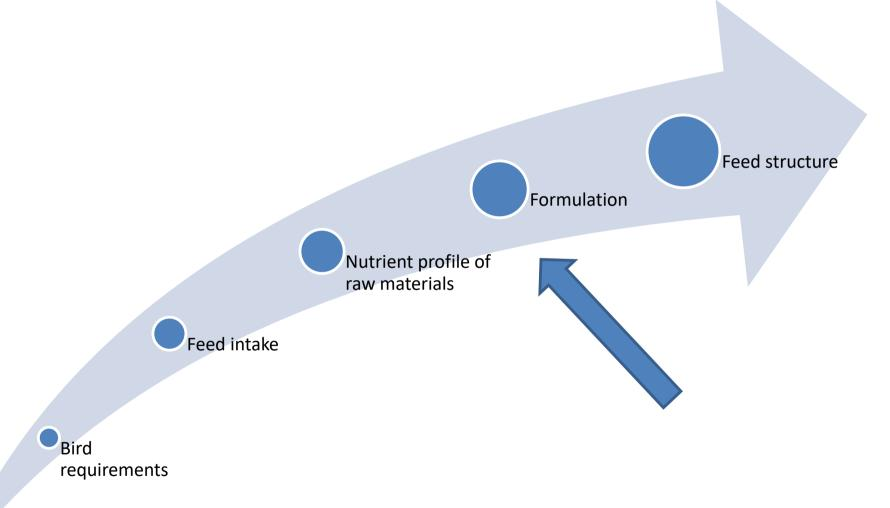






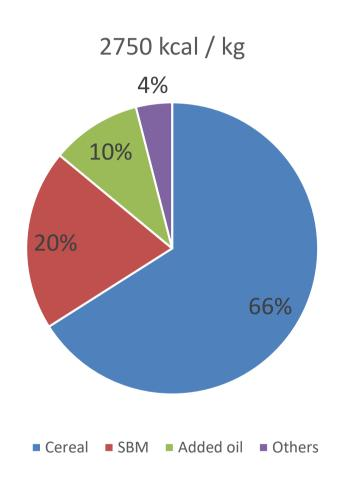


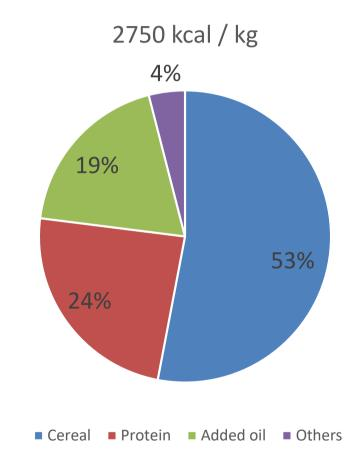
5 steps in feeding





Risk management in formulation







The best formulation for the birds

1.Left, cheap one.

1

2. Right, expensive one.



Enzymes need a substrate

Enzyme	Substrate	Where I can find it?
Phytases	Phytate/Phytic acid	All the vegetables
Xylanese	Xylans	Wheat, Barley > Corn
ß glucanase	ß glucanase	Barley > Wheat
Mananese	Mannans	SBM, Canola, Copra meal
Protease	Undigested proteain	All raw materials



Effect of phytases

Diet 1	%
Corn	50.47
Soya	34.44
Phytic acid	0.23

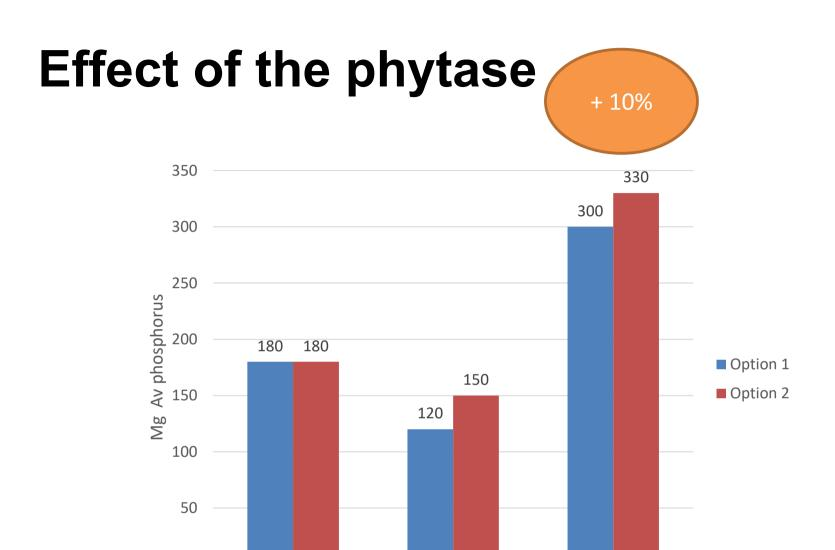
Diet 2	%
Corn	43.31
Soya	33.11
Rice bran	7
Phytic acid	0.30

30% more substrate

Same effect of the phytase?

How much more P in the diet?





Recommendation after 70 weeks: 300 mg Av P/ bird / day

Phytase

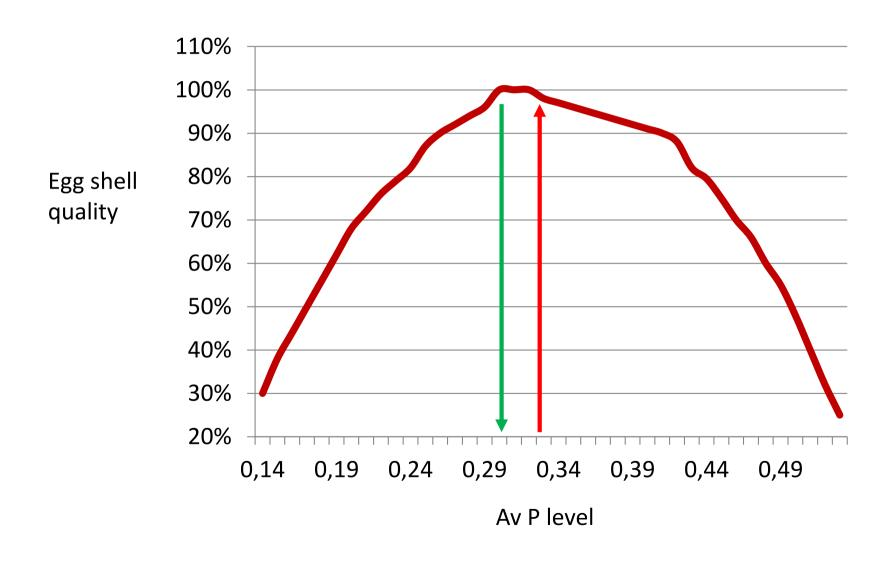
Total

0

Diet

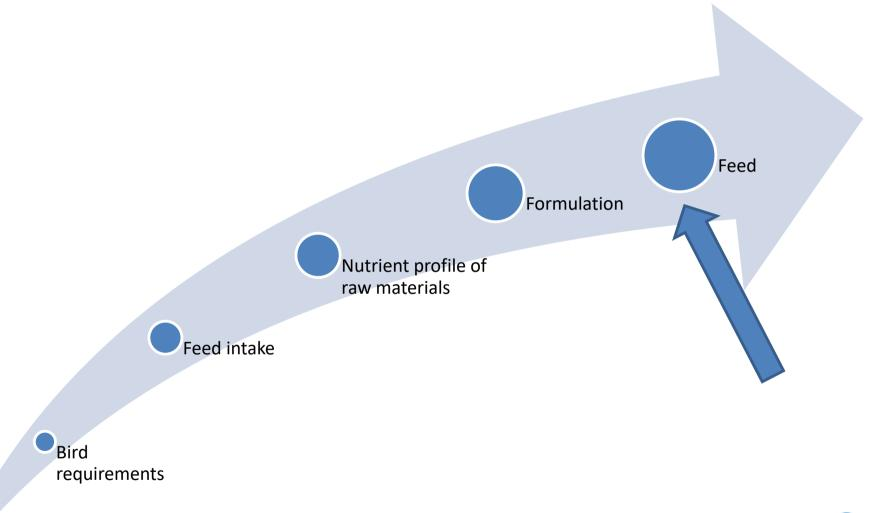


Performance vs nutrients





5 steps in feeding





Uniformity





Summary

 We need to understand the needs but also the how we are going to supply those needs

- Birds will tell us how good is the formulation we are doing
- Making the feed is a process, all steps are important

